

22-23 Climate Survey for Students

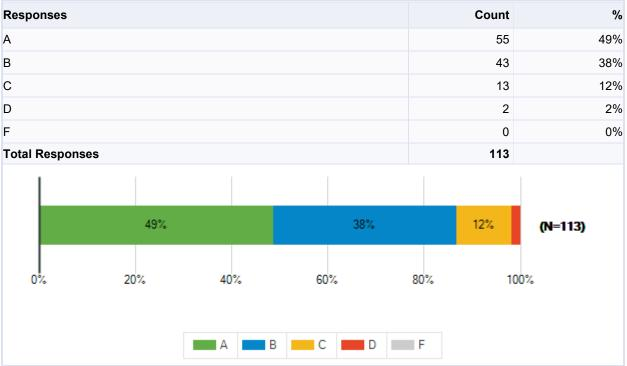
Survey Results

Arredondo Elementary

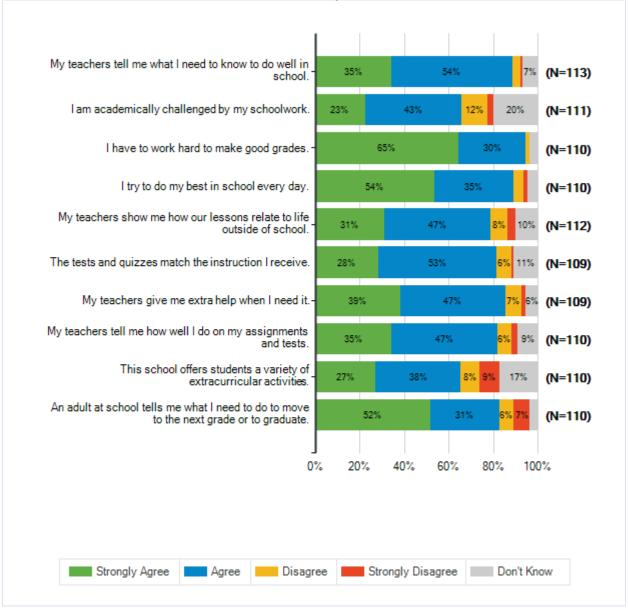
Lamar Consolidated ISD February 1 - March 21, 2023



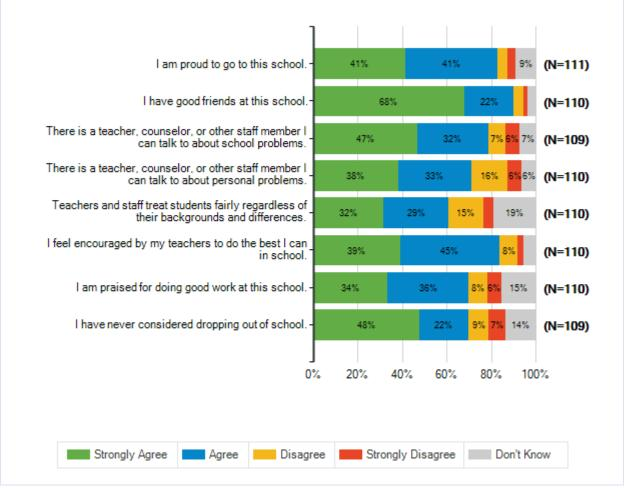
Students receive grades of A, B, C, D or F to report the quality of their work. What grade would you give the overall quality of the education at your school? On this scale, A represents outstanding, C is average and F is failing.



	lbsp						
Ho	w strongly do you agree or d	lisagree wit Strongly Agree	h each of th Agree	Disagree	atements? Strongly Disagree	Don't Know	Total Responses
	My teachers tell me what I	39	61	4	1	8	_
(a)	need to know to do well in school.	35%	54%	4%	1%	7%	113
		25	48	13	3	22	
b)	I am academically challenged by my schoolwork.	23%	43%	12%	3%	20%	111
		71	33	2	0	4	
(c)	I have to work hard to make good grades.	65%	30%	2%	0%	4%	110
		59	39	5	2	5	
d)	I try to do my best in school every day.	54%	35%	5%	2%	5%	110
	My teachers show me how	35	53	9	4	11	
e)	our lessons relate to life outside of school.	31%	47%	8%	4%	10%	112
	The tests and mismes match	31	58	7	1	12	
(f)	The tests and quizzes match the instruction I receive.	28%	53%	6%	1%	11%	109
	M	42	51	8	2	6	
(g)	My teachers give me extra help when I need it.	39%	47%	7%	2%	6%	109
	My teachers tell me how well	38	52	7	3	10	
h)	I do on my assignments and tests.	35%	47%	6%	3%	9%	110
	This school offers students a	30	42	9	10	19	
(i)	variety of extracurricular activities.	27%	38%	8%	9%	17%	110
	An adult at school tells me	57	34	7	8	4	
(j)	what I need to do to move to the next grade or to graduate.	52%	31%	6%	7%	4%	110



&n	ıbsp						
Но	w strongly do you agree or d	lisagree wit	h each of th	e following sta	atements?		
		Strongly Agree	Agree	Disagree	Strongly Disagree	Don't Know	Total Responses
	I am proud to go to this	46	46	5	4	10	
(a)	school.	41%	41%	5%	4%	9%	111
	I have good friends at this	75	24	5	2	4	
(b)	school.	68%	22%	5%	2%	4%	110
	There is a teacher, counselor,	51	35	8	7	8	
(c)	or other staff member I can talk to about school problems.	47%	32%	7%	6%	7%	109
	There is a teacher, counselor, or other staff member I can	42	36	18	7	7	
(d)	talk to about personal problems.	38%	33%	16%	6%	6%	110
	Teachers and staff treat students fairly regardless of	35	32	17	5	21	
(e)	their backgrounds and differences.	32%	29%	15%	5%	19%	110
	I feel encouraged by my	43	49	9	3	6	
(f)	teachers to do the best I can in school.	39%	45%	8%	3%	5%	110
	I am praised for doing good	37	40	9	7	17	
(g)	I am praised for doing good work at this school.	34%	36%	8%	6%	15%	110
	I have never considered	52	24	10	8	15	
(h)	dropping out of school.	48%	22%	9%	7%	14%	109

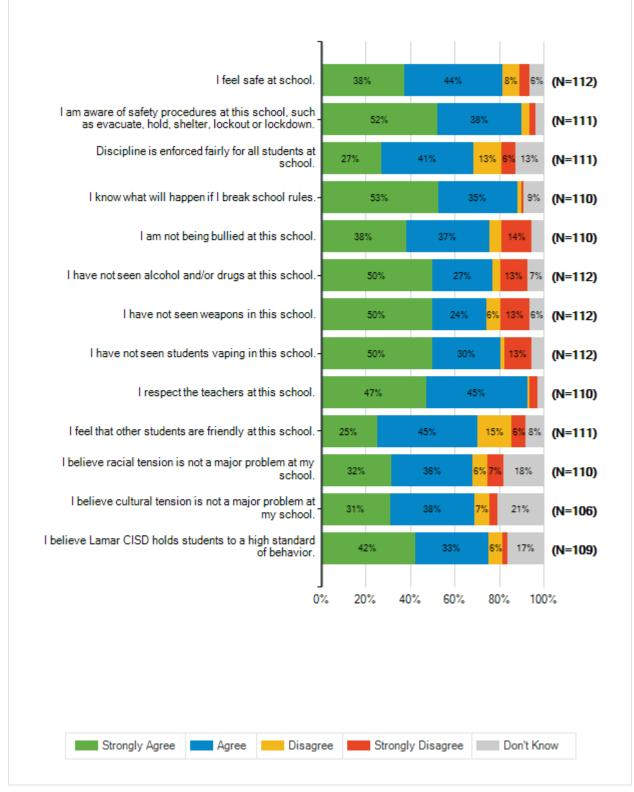


	w strongly do you agree or d						
		Strongly Agree	Agree	Disagree	Strongly Disagree	Don't Know	Total Response
	I receive support that	30	48	7	6	21	
(a)	addresses my individual needs.	27%	43%	6%	5%	19%	112
	I receive the support I need to	46	45	8	2	10	
b)	prepare for the next grade level/life after high school.	41%	41%	7%	2%	9%	111
		37	49	8	6	10	
c)	My teacher(s) is/are available when needed.	34%	45%	7%	5%	9%	110
		26	38	21	8	16	
d)	I adapt to changes easily.	24%	35%	19%	7%	15%	109
		21	35	21	17	16	
e)	I handle frustrations well.	19%	32%	19%	15%	15%	110
	I can complete all my	30	39	24	7	11	
(f)	assignments in a timely manner.	27%	35%	22%	6%	10%	111
	I receive support that addres	ed to prepare	for the next	27%			N=112)
	grade le	evel/life after l	high school. ⁻	41%	41%	7% 9% (N=111)
	My teacher(s) is/ar	e available w	hen needed	34%	45%	<mark>7%</mark> 9% (N=110)
	I	adapt to cha	nges easily	24%	35% 199	% <mark>7%</mark> 15% (N=109)
		l handle frust	rations well	19% 32%	% 19%	15% 15% (N=110)
	l can complete all my assign	ments in a tim	ely manner	27%	35%	22% <mark>6%</mark> 10% (N=111)
] 0%	20% 4	40% 60%	80% 100%	

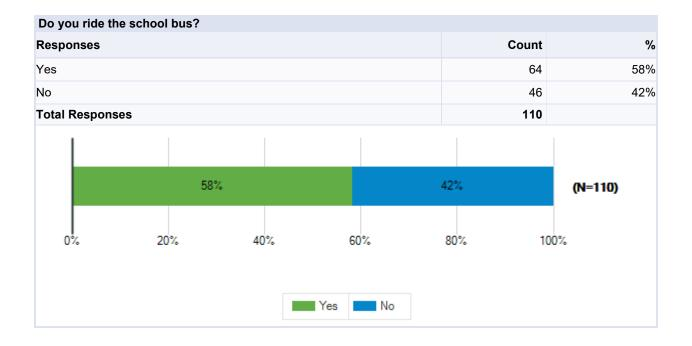
&n	bsp						
Но	w strongly do you agree or d	lisagree with	n each of th	e following st	atements?		
		Strongly Agree	Agree	Disagree	Strongly Disagree	Don't Know	Total Responses
	A principal, teacher, guidance counselor, or college & career facilitator has given me advice on how to apply for scholarships.	0	0	0	0	0	_
(a)		0%	0%	0%	0%	0%	0
	A principal, teacher, guidance counselor, or college & career facilitator has given	0	0	0	0	0	
b)		0%	0%	0%	0%	0%	0
	A principal, teacher, guidance counselor, or college &	0	0	0	0	0	
(c)	career facilitator has explored post-high school career and education paths with me.	0%	0%	0%	0%	0%	0
	т	nere were r	o respon	ses to this q	uestion.		
		lere were i	lo respons	ses to this q	uestion.		

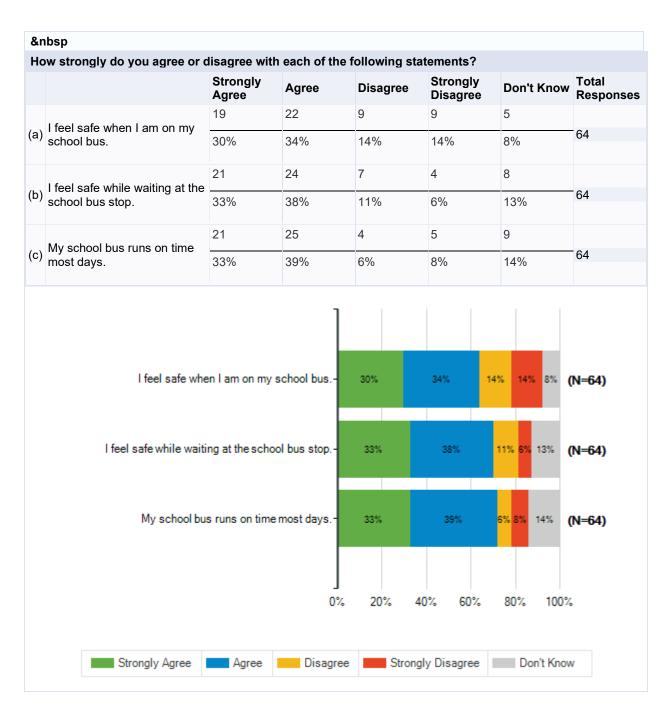
w strongly do you agree or d	lisagree wit	h each of the	e following sta	atements?		
	Strongly Agree	Agree	Disagree	Strongly Disagree	Don't Know	Total Response
My paranta/guardiana aak ma	57	46	3	1	5	
about my day at school.	51%	41%	3%	1%	4%	112
My parents/guardians	31	38	17	9	16	
	28%	34%	15%	8%	14%	111
	52	27	11	0	22	
teachers about how I am	46%	24%	10%	0%	20%	112
	50	36	9	8	5	
me with my homework if I	46%	33%	8%	7%	5%	108
My parents/guardians ask me	e about my da	ay at school	51%	41	1% (N=112)
My parents/guardians parti	cipate in scho	ol activities with me.	28%	34% 15	% <mark>8%</mark> 14% (N=111)
My parents/guardians comm about l	unicate with r how I am doin	ny teachers g in school.	46%	24%	10% 20% (N=112)
			46%	33%	8% 7% (N=108)
		ן %0	20% 4	40% 60%	80% 100%	
	My parents/guardians ask me about my day at school. My parents/guardians participate in school activities with me. My parents/guardians communicate with my teachers about how I am doing in school. My parents/guardians or other family members help me with my homework if I ask. My parents/guardians ask me My parents/guardians partie My parents/guardians comm about I	Strongly Agree My parents/guardians ask me about my day at school. 57 My parents/guardians participate in school activities with me. 31 My parents/guardians communicate with my teachers about how I am doing in school. 52 My parents/guardians or other family members help me with my homework if I ask. 50 My parents/guardians ask me about my day My parents/guardians or other family members help me with my homework if I ask. 50 My parents/guardians ask me about my day My parents/guardians ask me about my day My parents/guardians or other family members help me with my homework if I ask. My parents/guardians ask me about my day My parents/guardians or other family members help me with my homework if I ask. My parents/guardians or other family members help me with my homework if I ask. My parents/guardians ask me about my day My parents/guardians or about how I am doin	Strongly AgreeAgreeMy parents/guardians ask me about my day at school.5746My parents/guardians participate in school activities 	Strongly AgreeAgreeDisagreeMy parents/guardians ask me about my day at school.57463My parents/guardians participate in school activities with me.31381728%34%15%My parents/guardians communicate with my teachers about how I am doing in school.522711My parents/guardians or other family members help me with my homework if I ask.50369My parents/guardians ask me about my day at school.51%51%My parents/guardians or other family members help me with my homework if I ask.50369My parents/guardians communicate with my teachers about how I am doing in school.51%46%My parents/guardians communicate with my teachers about how I am doing in school.51%46%My parents/guardians communicate with my teachers about how I am doing in school.46%46%My parents/guardians or other family members help me with my homework if I ask.46%46%	AgreeAgreeDisagreeDisagreeMy parents/guardians ask me about my day at school.574631My parents/guardians participate in school activities with me.313817928%34%15%8%My parents/guardians communicate with my teachers about how I am doing in school.5227110My parents/guardians or other family members help me with my homework if I ask.503698My parents/guardians participate in school activities with me.503698My parents/guardians ask me about my day at school.51%41%41%My parents/guardians participate in school activities about how I am doing in school.51%42%15%My parents/guardians or other family members help me with my homework if I ask.46%33%8%7%My parents/guardians or other family members help me with my homework if I ask.45%24%My parents/guardians or other family members help me with my homework if I ask.45%33%	Strongly AgreeAgreeDisagreeStrongly DisagreeDon't KnowMy parents/guardians ask me about my day at school.5746315My parents/guardians participate in school activities with me.313817916My parents/guardians communicate with my teachers about how I am doing in school.36985My parents/guardians or other family members help me with my homework if I ask.5036985My parents/guardians ask me about my day at school.51%41%5%34%15%8%14%My parents/guardians or other family members help me with my homework if I ask.503698514%My parents/guardians ask me about my day at school.51%41%15%8%14%14%My parents/guardians or about how I am doing in school.51%41%22%10%20%My parents/guardians or other family members help with me45%24%10%20%14%My parents/guardians or other family members help me with my homework if I ask.45%24%10%20%14%My parents/guardians or other family members help with my homework if I ask.46%24%10%20%14%My parents/guardians or other family members help with my homework if I ask.46%23%3%7%14%My parents/guardians or other family members help with my homework if I ask.24%24%10%

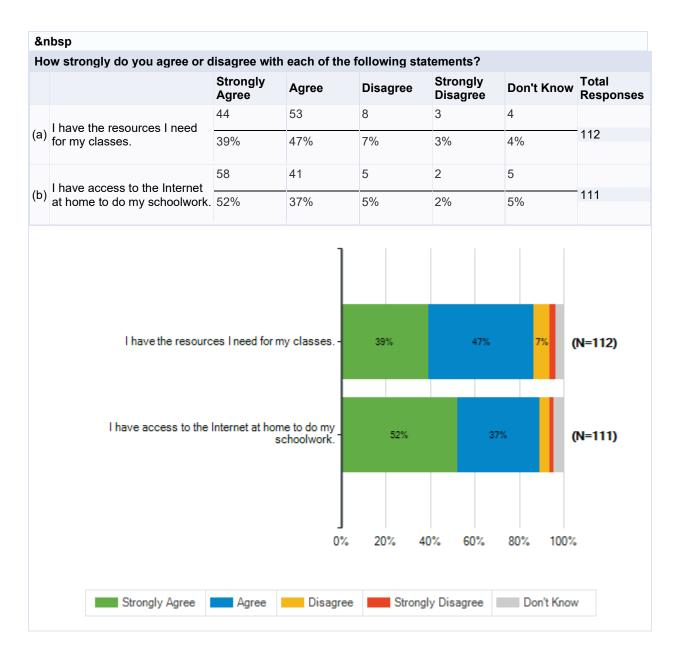
	w strongly do you agree or d						Total
		Strongly Agree	Agree	Disagree	Strongly Disagree	Don't Know	Total Responses
		42	49	9	5	7	
(a)	I feel safe at school.	38%	44%	8%	4%	6%	112
	I am aware of safety procedures at this school,	58	42	4	3	4	
(b)	such as evacuate, hold, shelter, lockout or lockdown.	52%	38%	4%	3%	4%	111
	Dissipling is suffered fairly	30	46	14	7	14	
(c)	Discipline is enforced fairly for all students at school.	27%	41%	13%	6%	13%	111
	I know what will happen if I	58	39	2	1	10	
(d)	break school rules.	53%	35%	2%	1%	9%	110
	Low poth sing bullind at this	42	41	6	15	6	
(e)	l am not being bullied at this school.	38%	37%	5%	14%	5%	110
		56	30	4	14	8	
(f)	I have not seen alcohol and/or drugs at this school.	50%	27%	4%	13%	7%	112
	I have not eeen weepone in	56	27	7	15	7	
g)	I have not seen weapons in this school.	50%	24%	6%	13%	6%	112
	I have not seen students	56	34	2	14	6	
(h)	vaping in this school.	50%	30%	2%	13%	5%	112
		52	50	1	4	3	
(i)	I respect the teachers at this school.	47%	45%	1%	4%	3%	110
		28	50	17	7	9	
(j)	I feel that other students are friendly at this school.	25%	45%	15%	6%	8%	111
	I believe racial tension is not	35	40	7	8	20	
k)	a major problem at my school.	32%	36%	6%	7%	18%	110
	I believe cultural tension is	33	40	7	4	22	
(I)	not a major problem at my school.	31%	38%	7%	4%	21%	106
	I believe Lamar CISD holds	46	36	7	2	18	
m)	students to a high standard of behavior.	42%	33%	6%	2%	17%	109



	llying						
		Strongly Agree	Agree	Disagree	Strongly Disagree	Don't Know	Total Responses
	If I tell a teacher or other adult that someone is bullying me,	40	39	11	3	18	
a)	that person will do something to help.	36%	35%	10%	3%	16%	111
	Studente horo mako it cloar	25	36	22	14	15	
b)	Students here make it clear that bullying is not tolerated.	22%	32%	20%	13%	13%	112
	Taaahara hara maka it alaar	53	43	2	3	10	
c)	Teachers here make it clear that bullying is not tolerated.	48%	39%	2%	3%	9%	111
	If I tell a teacher or ot bullying me, that person v			36%	35%	10% 16% (N=111)
		will do sometl	hing to help. ⁻		35% 2% 20%		N=111) N=112)
	bullying me, that person v	will do sometl t clear that bu	hing to help. Ilying is not tolerated.			13% 13% (-
	bullying me, that person v Students here make it	will do sometl t clear that bu	hing to help. Ilying is not tolerated.	22% 3:	2% 20%	13% 13% (N=112)
	bullying me, that person v Students here make it	will do sometl t clear that bu	hing to help. Ilying is not tolerated.	22% 3: 48%	2% 20%	13% 13% (N=112) N=111)





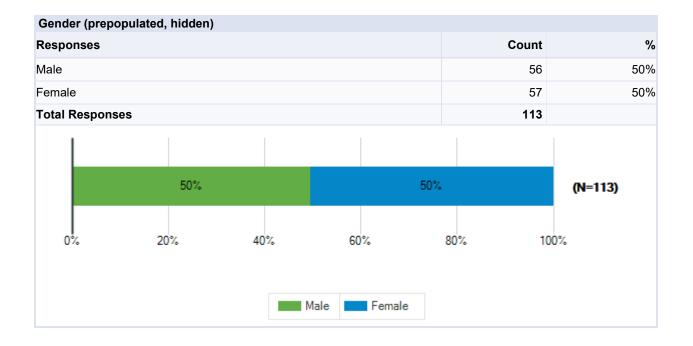


	w strongly do you agree or d	lisagree witl	n each of the	following sta	atements?		
		Strongly Agree	Agree	Disagree	Strongly Disagree	Don't Know	Total Response
		30	40	16	6	21	
a)	My school is kept clean.	27%	35%	14%	5%	19%	113
	My school is well-maintained, with working air conditioning	45	40	6	4	16	
D)	and heat, good lighting and well-kept grounds.	41%	36%	5%	4%	14%	111
		My school is	kept clean	27%	35% 14%	19% (N=113)
	My school is well-ma conditioning and heat, go	intained, with	working air	27% 41%	35% 14%		N=113) N=111)
	My school is well-ma conditioning and heat, go	intained, with	working air d well-kept -	41%			N=111)

		Strongly Agree	Agree	Disagree	Strongly Disagree	Don't Know	Total Responses
	All students have equitable	44	42	2	1	22	
(a)	access and opportunity to succeed.	40%	38%	2%	1%	20%	111
	The district distributes	31	39	4	1	36	
b)	resources equitably to all schools in the district.	28%	35%	4%	1%	32%	111
	The campus equitably represents students and	36	43	1	0	33	
(c)	families of diverse backgrounds.	32%	38%	1%	0%	29%	113
		30	34	3	1	44	
d)	Curriculum materials are culturally diverse.	27%	30%	3%	1%	39%	112
	All students have equitable	access and o	pportunity to succeed.	40%	38%	20% ((N=111)
	All students have equitable	access and o		40%	38%	20% ((N=111)
	All students have equitable The district distribute	s resources e	succeed.	40%	38%		
		s resources e	succeed.				(N=111) (N=111)
		es resources er schools i sents students	quitably to all n the district.			32%	
	The district distribute	s resources e schools i sents students of diverse b	auitably to all n the district. and families ackgrounds.	28%	35%	32% (29% (N=111)
	The district distribute	s resources e schools i sents students of diverse b	auitably to all n the district. and families ackgrounds.	28% 32%	35%	32% (29% ((N=111) (N=113)
	The district distribute	s resources e schools i sents students of diverse b	auitably to all n the district. and families ackgrounds.	28% 32% 27%	35%	32% (29% (N=111) N=113) N=112)

TL	Iture and Climate		da var arres		with each of t		totorest
In	inking about your school, ho	Strongly Strongly Agree	do you agree Agree	Disagree	Strongly Disagree	Don't Know	Total Response
	School leaders and staff at	59	39	1	1	11	
a)	my school are welcoming to families of all cultures.	53%	35%	1%	1%	10%	111
	School leaders and staff at	54	39	0	2	17	
b)	my school are welcoming to families of all economic backgrounds.	48%	35%	0%	2%	15%	112
	School leaders and staff at	57	32	2	1	19	
c)	my school are welcoming to families of all races/ethnicities.	51%	29%	2%	1%	17%	111
	School leaders and staff at	57	37	2	1	14	
d)	my school are welcoming to families of all religions.	51%	33%	2%	1%	13%	111
	School leaders and staff at	61	36	1	1	13	
e)	my school are welcoming to families who speak languages other than English.	54%	32%	1%	1%	12%	112
	School leaders and staff at my	/ school are w families of	elcoming to all cultures.	53%	35	% 10% (N=111)
	School leaders and staff at my families of al	/ school are w Il economic ba	elcoming to ackgrounds.	48%	35%	15% (N=112)
	School leaders and staff at my famili	/ school are w ies of all races		51%	29%	17% (N=111)
	School leaders and staff at my	/ school are w families of a	elcoming to all religions.	51%	33%	13% (N=111)
	School leaders and staff at my families who speak lang	/ school are w uages other th	elcoming to nan English.	54%	32	% 12% (N=112)
			0%	20% 4	40% 60%	80% 100%	

Resp	onses				Count	%
5					113	100%
5					0	0%
,		0				0%
}		0				
)				0	0%	
0				0	0%	
1				0	0%	
2					0	0%
otal	Responses	5			113	
-						(N=113)
5 -						100%
6 -	0%					
7-	0%					
8-	0%					
9 -	0%					
10 -	0%					
11 -	0%					
12 -	0%					



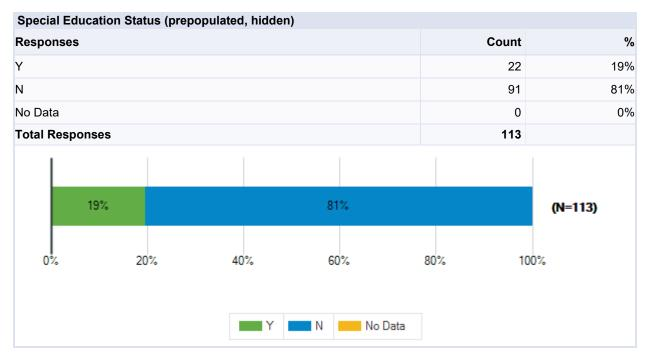
Free or Reduced Price Meal Status (prepopulated, hidden)		
Responses	Count	: %
NOT ECON DIS	0	0%
ELIGIBLE FREE	6	5%
No Data	106	94%
ELIGIBLE REDUCE	0	0%
OTH ECON DISADV	1	1%
Total Responses	113	•
NOT ECON DIS- 0% ELIGIBLE FREE - 5%		
No Data -		94%
ELIGIBLE REDUCE - 0%		
OTH ECON DISADV- 1%		
0% 20% 40% 60	0% 80%	6 100%

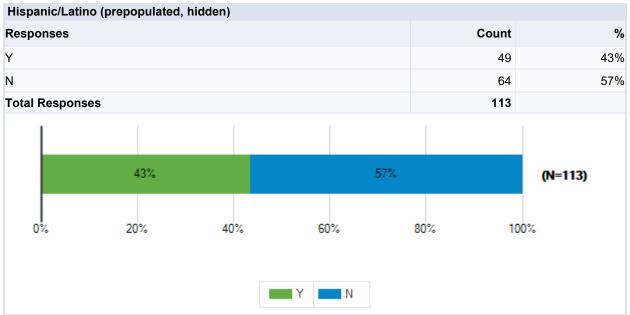
Language Spoken at Home(prepopulated, hidden)			
Responses	Count	%	
AFRIKAANS	0	0%	
AKAN	0	0%	
ALBANIAN, TOSK	0	0%	
AMHARIC	0	0%	
ARABIC	3	3%	
BALINESE	0	0%	
BENGALI	1	1%	
BOSNIAN	0	0%	
BURMESE	0	0%	
CAMBODIAN	0	0%	
CANTONESE	0	0%	
CEBUANO	0	0%	
CHAOCHOW/TEOCHIU	0	0%	
CHINESE	0	0%	
CROATIAN	0	0%	
CROW	0	0%	
CZECH	0	0%	
EFIK	0	0%	
ENGLISH	75	66%	
ESKIMO	0	0%	
ESTONIAN	0	0%	
ETHIOPIC	1	1%	
EWE	0	0%	
FARSI	0	0%	
FINNISH	0	0%	
FRENCH	0	0%	
FUKIEN/HOKKIEN	0	0%	
GERMAN	0	0%	
GUJARATI	0	0%	
HAINANESE	0	0%	
HAITIAN-CREOLE	1	1%	
НАККА	0	0%	
HAUSA	0	0%	
HEBREW	0	0%	
HINDI	1	1%	
HUNGARIAN	0	0%	
IBO/IGBO	2	2%	
ILONGGO	0	0%	

22-23 Climate Survey		
INDONESIAN	0	0%
ITALIAN	0	0%
JAPANESE	0	0%
KACHE	0	0%
KONKANI	0	0%
KOREAN	0	0%
KRIO	1	1%
KURDISH	1	1%
LAOTIAN	0	0%
LINGALA	0	0%
LITHUANIAN	0	0%
LUGANDA	0	0%
MALAY	0	0%
MALAYALAM	0	0%
MANDARIN	1	1%
MANDE	0	0%
MARATHI	0	0%
NATIVE AMERICAN LANGUAGES	0	0%
NEPALI	0	0%
NORWEGIAN	0	0%
No Data	0	0%
ORIYA	0	0%
OTHER LANGUAGES	1	1%
PANJABI	0	0%
PASHTO	0	0%
PILIPINO	1	1%
POLISH	0	0%
PORTUGUESE	0	0%
RUSSIAN	1	1%
SAMOAN	0	0%
SERBIAN	0	0%
SHANGHAI	0	0%
SHONA	0	0%
SIKKIMESE	0	0%
SINDHI	0	0%
SINHALESE	0	0%
SOMALI	0	0%
SOTHO	0	0%
SPANISH	17	15%
SWAHILI	0	0%
SWEDISH	0	0%

©2023 K12 Insight, LLC.

TAIWANESE/FORMOSAN/MIN NAN	0	0%
TAMIL	0	0%
TELUGU	0	0%
THAI	0	0%
TIBETAN	0	0%
TIGRINYA	2	2%
TIWA	0	0%
TURKISH	0	0%
UKRAINIAN	0	0%
URDU	2	2%
VIETNAMESE	2	2%
YORUBA	0	0%
Total Responses	113	





Race/Ethnicity (prepopulated, hidden)		
Responses	Count	%
White	53	47%
Asian	11	10%
American Indian or Alaskan Native	5	4%
Black or African American	43	38%
Native Hawaiian or Other Pacific Islander	1	1%
Total Responses	113	
White 47% Asian 10% American Indian or Alaskan Native 4% Black or African American 38% Native Hawaiian or Other Pacific Islander 1%		(N = 113)

